Superconducting Thin Film Growth, Process Development, Defects Investigation, and Device Fabrication for Radio-Frequency Accelerating Cavities

CNF Project Number: 2779-19 Principal Investigator(s): Matthias Liepe User(s): Zeming Sun

Affiliation(s): Cornell Laboratory for Accelerator-based Sciences and Education, Cornell University Primary Source(s) of Research Funding: National Science Foundation under Grant No. PHY-1549132 Contact: mul2@cornell.edu, zs253@cornell.edu

Website: https://physics.cornell.edu/matthias-liepe

Primary CNF Tools Used: Thermal / e-gun evaporation system, Oxford FlexAL atomic layer deposition system, Jelight 144AX UV ozone generator, Arradiance Gemstar-6 atomic layer deposition system, chemical vapor deposition system, Woollam spectroscopic ellipsometer, Zygo optical profilometer, P10 profilometer

Abstract:

Superconducting radio-frequency (SRF) cavities are the essential component for accelerating charged particle beams that have broad applications such as high-energy colliders, high-intensity X-ray sources, high-precision photolithography, and quantum computing. Niobium tin (Nb₃Sn), conventional niobium (Nb) with a processed/ designed surface, niobium titanium nitride (NbTiN), and vanadium silicate (V₃Si) are the most promising superconductor candidates for the next-generation SRF cavities. Here, with the capabilities at the Cornell NanoScale Science and Technology Facility (CNF), we mainly focus on SRF thin film growth development, materials characterization together with sample preparation, post-treatment development to improve RF superconducting properties, and SRF device fabrication to fundamentally understand some SRF physics theories.




Figure 1: Cross-sectional image of STEM specimens that yield highresolution atomic imaging.

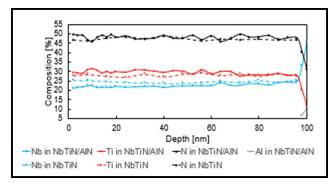


Figure 2: Composition depth profiles of Nb, Ti, N, and Al for atomiclayer-deposited NbTiN/AlN and NbTiN-only films on Nb substrates [5].

Summary of Research:

(1) We demonstrated stoichiometric Nb₃Sn thin films with extremely low surface roughness from electrochemical deposition [1-3]. Reduction of surface roughness and retention of stoichiometry are critical to improving the RF performance of accelerating cavities. We are further investigating the growth mechanism of this Nb₃Sn film using scanning transmission electron microscopy (STEM) through collaborating with Zhaslan Baraissov and Prof. David Muller's research group at Cornell Applied Physics.

High-resolution atomic imaging requires a thin specimen below ~ 10 nm. However, the sample preparation via focused ion beam (FIB) was difficult due to the lack of a proper protection layer for the film surface. We have resolved this issue by depositing an external Pt layer using the e-beam evaporator at CNF (Figure 1), and achieved high-resolution composition and strain mappings [4].

STRUCTURE PHYSICS

PHYSICS & NANO-

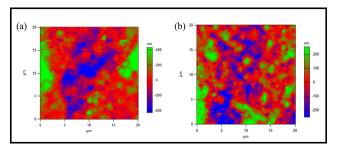


Figure 3: Atomic force microscopy images of $Nb_3Sn(a)$ before and (b) after laser annealing [8].

(2) Alternative deposition approaches such as sputtering, chemical vapor deposition, and atomic layer deposition are being explored to deposit Nb₃Sn, NbTiN, and V₃Si films [2,5-7]. We observed a composition gradient in the atomic-layer-deposited NbTiN films in presence of an hcp-structured aluminum nitride (AlN) layer for the superconductor-insulator-superconductor (SIS) structures (Figure 2) [5]. Moreover, thermal annealing of the sputtered Nb₃Sn and V₃Si films has been systematically investigated on Nb and Cu substrates [6]. In addition, the chemical-vapor-deposition system and process are being developed [7].

(3) Post processes such as ozone treatment, laser annealing, and electropolishing are explored to improve the superconducting film quality. We demonstrated that laser annealing is viable to remove the sharp features on the Nb₃Sn film surface that is coated with a laser absorption layer via an Arradiance Gemstar-6 atomic layer deposition system at CNF (Figure 3) [8]. Also, we successfully electropolished the chemical-vapor-deposited Nb film and reduced the surface roughness by half [9]. Furthermore, we are exploring the Nb surface modification using the Jelight 144AX UV ozone generator at CNF [10]. (4) SRF devices are fabricated using the e-beam evaporator and Oxford FlexAL atomic layer deposition system at CNF, and these devices are being tested to fundamentally understand some SRF theories prior to application of these theories on the large, complex-shaped SRF cavities.

References:

- Z. Sun, et al., "Toward stoichiometric and low-surface-roughness Nb₃Sn thin films via direct electrochemical deposition", presented at the International Conference on RF Superconductivity (SRF'21), virtual, June 2021.
- [2] Z. Sun, et al., "Study of alternative materials for next generation SRF cavities at Cornell University", presented at the 9th International Workshop on Thin Films and New Ideas for Pushing the Limits of RF Superconductivity, virtual, March 2021.
- [3] Z. Sun, et al., "Electrochemical deposition for generating Nb₃Sn films with low surface roughness and stoichiometry", presented at the International Workshop on Nb₃Sn SRF Science, Technology, and Applications (Nb₃SnSRF'20), November 2020.
- [4] Z. Baraissov, et al., "Measuring composition variation and lattice strain in Nb₃Sn films", presented at the International Conference on RF Superconductivity (SRF'21), virtual, June 2021.
- [5] Z. Sun, et al., "Characterization of atomic-layer-deposited NbTiN and NbTiN/ AlN films for SIS multilayer structures", presented at the International Conference on RF Superconductivity (SRF'21), virtual, June 2021.
- [6] K. Howard, et al., "Thermal annealing of sputtered Nb₃Sn and V₃Si thin films for superconducting RF cavities", presented at the International Conference on RF Superconductivity (SRF'21), virtual, June 2021.
- [7] G. Gaitan, et al., "Development of a system for coating SRF cavities using remote plasma chemical vapor deposition", presented at the International Conference on RF Superconductivity (SRF'21), virtual, June 2021.
- [8] Z. Sun, et al., "Surface roughness reduction of Nb₃Sn thin films via laser annealing for superconducting radio-frequency cavities", presented at the International Particle Accelerator Conference (SRF'21), virtual, June 2021.
- [9] Z. Sun, et al., "CVD thick Nb film and cavity coating", TESLA Tech. Collaboration workshop, Geneva, Switzerland, Feb, 2020.
- [10] Z. Sun, et al., "Surface oxides on Nb and Nb₃Sn surfaces: toward a deeper understanding", presented at the International Conference on RF Superconductivity (SRF'21), virtual, June 2021.